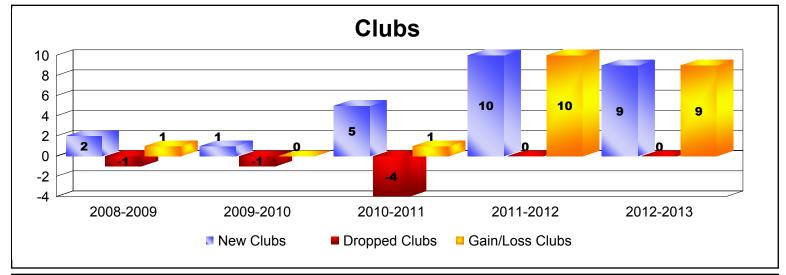
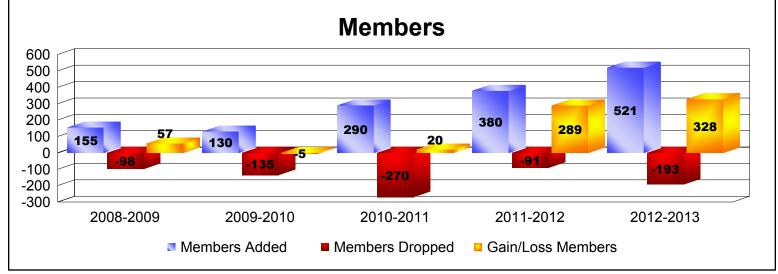
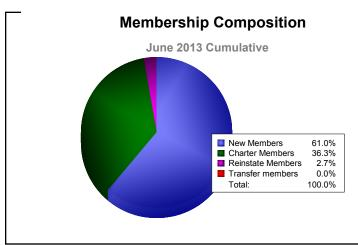
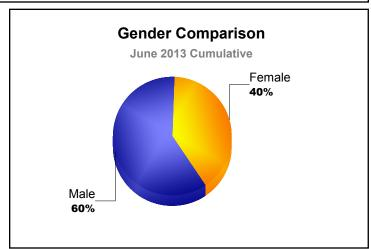
District 404 A1 As of June 2013 Cumulative

Year	New Clubs	Dropped Clubs	Gain/ Loss Clubs	New Members	Charter Members	Reinstate Members	Transfer Members	Total Member Added	Total Members Dropped	Gain/ Loss Members
2008-2009	2	-1	1	114	41	0	0	155	-98	57
2009-2010	1	-1	0	91	24	15	0	130	-135	-5
2010-2011	5	-4	1	108	113	69	0	290	-270	20
2011-2012	10	0	10	123	204	52	1	380	-91	289
2012-2013	9	0	9	318	189	14	0	521	-193	328
Average	5	-1	4	151	114	30	0	295	-157	138









MBR0065 Page 1 of 1 9/12/2013 11:20:51AM